**Towards Independence** 



# Sensory





Name:

## **Ξ** Contents

Welcome	4
Tutor notes	5
Centre details	7
Person centred tool kit	
All about me	8
How I communicate	10
My likes and dislikes	17
What's important to me	25
My learning	26
My support team	27
Skills pages	
Communication skills	28
Numeracy skills	29
Independent living skills	30
Work-related skills	31
My learning journey (option 1)	32
Create your own learning journey (option 2)	34
My learning journey examples	36
Education/learning plan outcomes	39
Module Plan	40
Summative achievement record	42
Next steps and progression	47

This module has been developed as the result of collaborative work between ASDAN and practitioners delivering the Towards Independence programme. Our thanks go to all those who contributed to the development of these materials.

#### DISCLAIMER:

Personal information, photographs and videos of students and staff are classed as personal data under the terms of the Data Protection Act 2018. The use of such information as portfolio evidence for ASDAN Programmes or Qualifications will require centres to obtain consent from students, parents and carers. ASDAN does not pass on, or use in any way, materials provided by centres, unless given permission to do so for publicity or training purposes.



This is the **Starting out** booklet and will help you show your interests, and what you would like to do on your learning journey through the Towards Independence programme.

Here you can work with your tutor through pages **8-37** to help you plan your learning goals. You can also use these pages to communicate who you are and your next steps in adult life.

## Good luck in completing the Towards Independence modules!





### **Recording and assessment**

Your centre's preferred assessment method or software programme such as B-Squared, PIVATS or MAPP can be used to record learner achievement.

The Engagement model and pre-key stage standards can be used as guidelines for learner achievement and progress who are working below the level of the national curriculum, depending on whether the learner is engaged in subject-specific study.

Tutors can insert the appropriate level or chosen descriptor using your centre's preferred assessment method in the record box after each module activity. The subject area can also be provided here, if required.

Recording a learner's achievements in this way can provide a platform for further planning of learning goals and personal development, which will contribute to the learner's Individual Education/Learning/Development Plan (IEP/ILP/IDP), Education, Health and Care Plan (EHCP) or Education/Co-ordinated Support Plan.

Recording of assessment methods and levels is optional and is not a prerequisite for completing any Towards Independence modules.

#### mandatory pages

Centre details	(page	7)
----------------	-------	----

All about me (pages 8-9)

How I communicate (pages 10-1!	icate (pages 10-1	hicate	l commur	How 1	
--------------------------------	-------------------	--------	----------	-------	--

□ Module plan (pages 40-41)

Summative achievement record (pages 42-46)

#### optional pages

Person-centred toolkit (pages 17-27)

Skills pages (pages 28-31)

□ My learning journey (pages 32-37)

Education / learning plan outcomes (page 39)



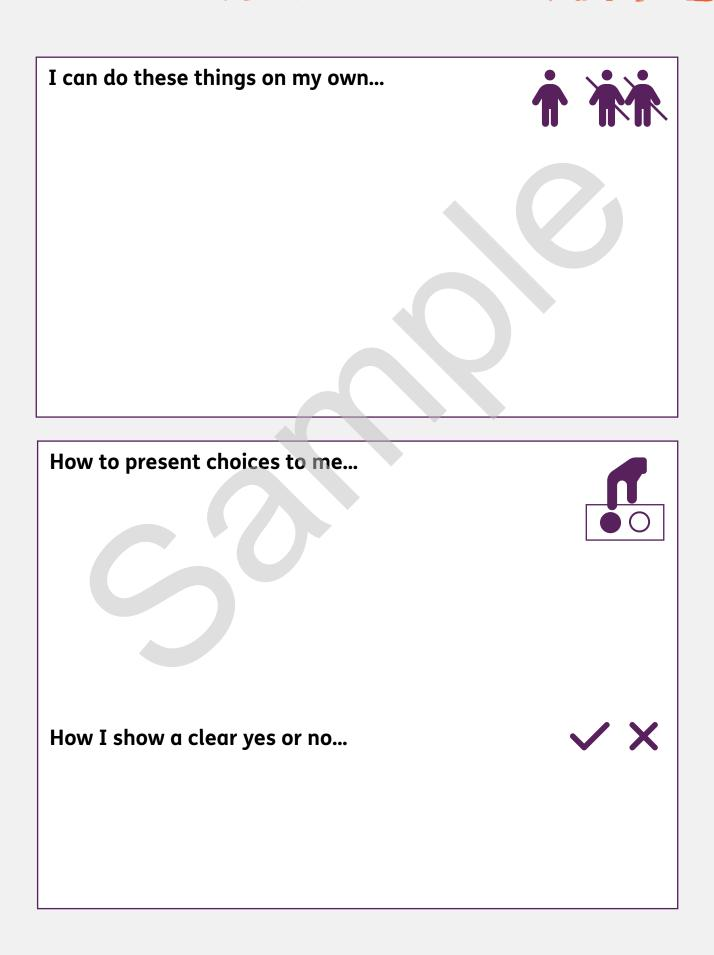
mandatory

**1** Hints and tips: To be led by the tutor and can include photos.

My name is:	to AB
I like to be called:	
I need help to	K
Support me by	







## **L** How I communicate

**()** Hints and tips: Images on pages 11,13 and 15 can be used here or a photo of your learner communicating and any equipment they use.

**?** Idea: You can either cut out the images or download our digital versions from our website: **asdan.org.uk/towards-independence/** under **Course Resources** at the bottom of the page.



Other important things about my communication:






optional

**1** Hints and tips: Lists and pictures can be used here.



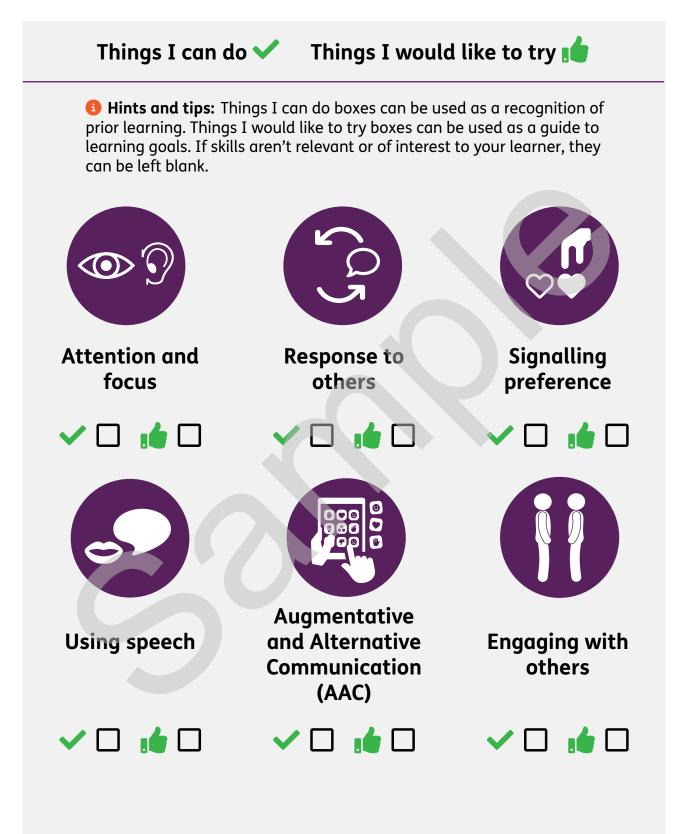


(1) Hints and tips: Add the names or pictures of people who support you in the boxes.



## **Communication skills**

optional



Other communication skills: (please describe)





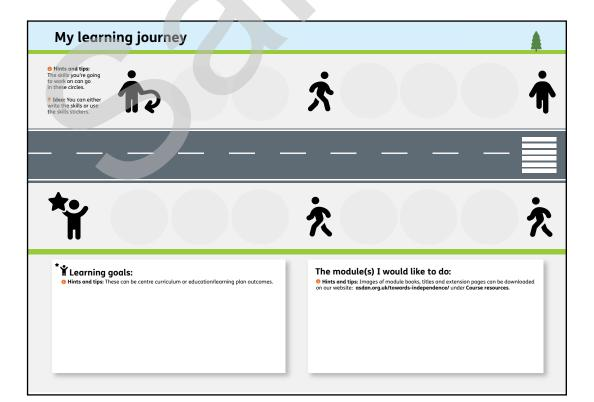
Other workrelated skills (please describe)



# My learning journey examples

**()** Hints and tips: You can find these two digital examples of a learning journey which you can resize or adapt to suit your learner. You can download them from our website: asdan.org.uk/towards-independence/ under Course resources at the bottom of the page.

My learning journey (option 1)	• Hints and tips: To be completed by the learner and tutor. This can support the mandatory module plan on pages 40-41.
Hints and tips: The skills you're going to work on can go in these circles.     Jede: Vou can write or use the skills stickers here	x i
*•	<b>* *</b>
<ul> <li>Learning goals:</li> <li>Hints and tips: These can be centre curriculum or education/learning plan outcomes.</li> </ul>	The module(s) I would like to do: Mints and tips: Images of module books, titles and extension pages can be downloaded on our website: asdan.org.uk/towards-independence/ under Course resources.



Hints and tips: This page must be completed by the tutor/supervisor and is a working document for planning modules. **Module Plan** 

mandatory

Tutor signature	Hints and tips: Tutor/ assessor to sign when the planned module is started	C	
Start date		15/09/24	
Module(s)		TISM 13	
Learning goal(s)	1 Hints and tips: These can include centre curriculum or education/ learning plan outcomes	To access the community safely	

**(i) Hints and tips:** This page must be completed by the tutor/supervisor and is a working document for **recording completed modules and next steps**.

TI module	Start date	Level of support	Completion date	Next steps	Tutor signature
Developing Communication Skills: Introduction	15.9.24	SH	15.12.24	Developing Communication Skills Progression Practising independent travel skills Health and safety awareness	CJ





© ASDAN July 2024 | asdan.org.uk Wainbrook House, Hudds Vale Road, Bristol BS5 7HY t: 0117 941 1126 | e: info@asdan.org.uk